



CBRE March 12, 2018



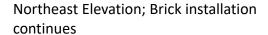
Front Entrance / Gym – Southeast Elevation; Brick, windows, and frames installation continues



Front Entrance – Southwest Elevation; Brick, roof and parapet installation continues



North Classroom Wing – Northwest Elevation; Brick, windows, and frames installation continues





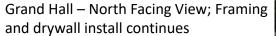


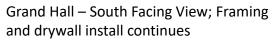


Grand Hall – South Facing View; Framing, mechanical, and electrical install continues



Grand Hall Main Entrance – North Facing View; Framing, mechanical, and electrical install continues














Gym – North Facing View; Windows and frames install continues



South Classroom Wing (lower level) – West Facing View; Framing, mechanical, electrical and plumbing install continues



Office Area - West Facing View; Framing, mechanical, and electrical install continues





Kitchen and Cafeteria - North Facing View - Framing and insulation install continues



Learning Commons – South Facing View – Framing install continues



North Classroom Wing (lower level) – West Facing View; Drywall complete and painting to begin soon





North Classroom Wing (upper level) – West Facing View; Drywall and HVAC installed; Drywall for soffit to begin



South Classroom Wing (upper level) – West Facing View; Framing, HVAC, install continues

